OTIC (EAR) MEDICATION **ADMINISTRATION**



Ear Drop Administration Procedure

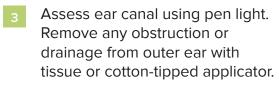


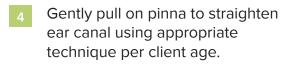


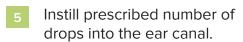
Verify medication using the Seven Rights of Administration.

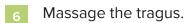


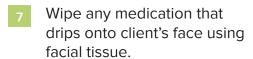
Position client on their side. with affected ear turned up.

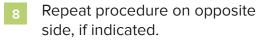












Supplies







Medication

Penlight

Facial tissue

Clinical Tips

- Clean only outer ear; inserting cotton-tipped applicator into ear canal may cause pain or injury.
- Warm medication to room temperature for client comfort.
- Remember anatomical variation in adults vs children. To straighten pinna, gently pull:



UP and back in adults



DOWN and back in children

Client Education

- Explain indication, action, dose, frequency, and duration of each medication prescription to client.
- Client should remain in side-lying position for several minutes after otic drop administration to allow medication to absorb into ear canal.
- If client is prescribed multiple otic medications, they should wait 3-5 minutes between administration of different types of ear drops.



